



NF-01-S Specification

Version V1.0 Copyright ©2019



Disclaimer and copyright notice

The information in this article, including the URL address for reference, is subject to change without prior notice. The Documentation is provided "as is" without any warranty, including any warranties of merchantability, fitness for a particular purpose, or non-infringement, and any warranties mentioned in the proposal, specification or sample. This document is not responsible for any infringement of any patent rights arising out of the use of the information in this document. No license, express or implied, by estoppel or otherwise, is hereby granted.

The test data obtained in this paper are all obtained by Ai-Thinker laboratory, and the actual results may be slightly different. The Wi-Fi alliance membership mark is owned by the WiFi alliance.

All trade mark names, trademarks and registered trademarks mentioned herein are the property of their respective owners and are hereby declared.

The final interpretation right is owned by Shenzhen Ai-Thinker Technology Co., Ltd.

Note

The contents of this manual may be changed due to the version upgrade of the product or other reasons. Shenzhen Ai-Thinker Technology Co., Ltd. reserves the right to modify the contents of this manual without any notice. This manual is only used as a guide, and Shenzhen Ai-Thinker Technology Co., Ltd. makes every effort to provide accurate information in this manual, but Shenzhen Ai-Thinker Technology Co., Ltd. does not ensure that the contents of the manual are completely true. All statements and information in this manual. and the recommendations do not constitute for any warranty, express or implied.

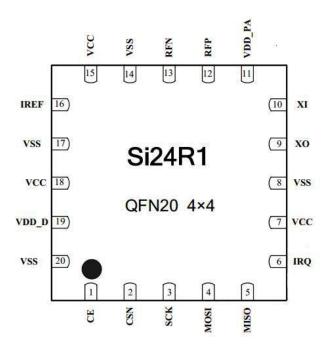


Overview 0

NF-01-S is a 5 mW power wireless transceiver integrated 2.4G module, embedded Si24R1 RF chip; DIP-8 packages that can be quickly docked to existing products;—altitude medium rate (up to 2 Mbps), using SPI interface, high stability, high performance—price ratio. NF-01-S suitable for a variety of Internet of things occasions, widely used in wireless mouse, wireless remote control, somatosensory devices, active RFID, NFC, low—power ad hoc wireless sensor nodes are Internet of things applications Ideal product.

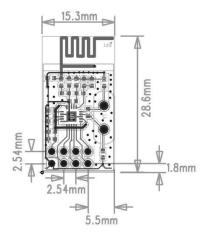
Appearance dimensions


Chip image

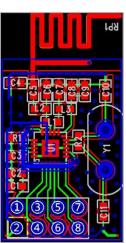




NF-01-S Module image







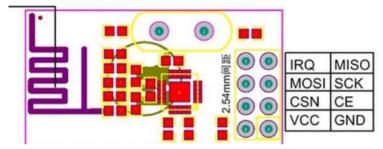
No.	Parameter Name	Parameters	Note			
01	RF chip	Si24R1	Taiwan chip			
02	module size	28.6*15.3 unit:mm	\pm 0.2mm			
03	Modulation mode	GFSK/FSK modulation mode	Gaussian frequency shift keying			
04	Package	DIP-8				
05	Interface	Adopt four-wire SPI interface	SPI port Maximum rate not			
			greater than 10 M			
06	Transmission power	Maximum is 7 dBm	Others refer to chip datasheet			
07	RSSI support	Support	Signa Ireceived strength detection			
08	Operating frequency	2.4GHz ~ 2.525GHz	Adjustable, 1MHz			
09	Voltage range	1.9 ~ 3.6V, typical value 3.3	Excessive voltage would damage the module			
10	Data rate	support 2Mbps/1Mbps/250Kbps	More details refer to chip datasheet			
11	Channel	126 RF Channel	Each channel is separated 1MHz			
12	Test range	100m Sunny, no barrier , maximum transmit po				
13	Receiving sensitivity	-94dBm@250Kbps	other details refer to chip datasheet			
14	Antenna interface	On-board pcb antenna				
15	Emission length	Single packet 1~32 byte	3class FIFO			
16	Received length	Single packet 1~32 byte	3class FIFO			
17	Operating temperature	ure -20 ~ + 70 °C excessive temperature would damage the module				
18	Storage temperature	ge temperature -40 $^{\sim}$ +125 $^{\circ}\mathrm{C}$ excessive temperature would damage the module				
19	Turn-off current	0.7μΑ	other details in the chip manual			
20	Standby current	15μΑ	other details are chip manual			
21	Receive current	15 mA (2Mbps)	for other details see Chip Manual			
22	Emission current	25 mA (7 dBm)	for other details see the chip manual			



D •	- 1	\circ	•	. •	
Pin	\boldsymbol{d}	$\Delta \pm 11$	n 1 1	- 1 /	α n
T T T	u	CTT	LIL	しエぃ	$\mathbf{O}\mathbf{H}$

Name	Direction	Purpose
VCC	-	power supply must be between 1.9~3.6 V
GND	-	ground wire, connected to power reference ground
CSN	input	module chip select pin for starting a SPI communication
CE	input	module enables control foot, CE low level is in standby mode
MOSI	input	module SPI data input pin
SCK	input	module SPI bus clock
IRQ	output	module interrupt signal output, low level effective
MISO	output	module SPI data output pin

Pin definition image



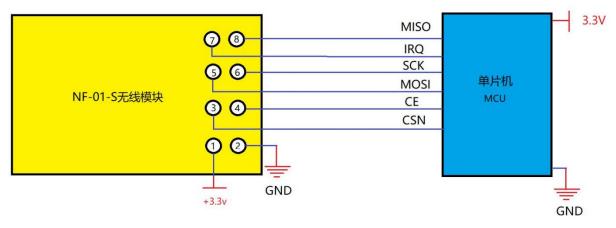
Noted

- 01. Electrostatic---- high frequency analog devices are electrostatic sensitive, please avoid contact with electronic components on the module as far as possible
- 02. Power----supply to ensure that the power supply must have a small ripple, to avoid a large run out of the power supply voltage value, it is recommended to use π type. Filter (Ceramic Capacitor/Tam Capacitor Inductor)
- 03. Ground wire----module ground wire using single point grounding mode, recommended to use 0 oh resistance, or 0 mH inductance, other parts of the electricity refer separated
- 04. Antenna-----If the antenna is covered by a metal shell, some components will affect the performance of the antenna, such as relays. Make sure the antenna is exposed, preferably vertically up
- 05. Interference-----If there are other wireless modules in the same product, it is necessary to plan the frequency reasonably and adopt shielding measures,
- 06. Crystal oscillator---- Reduce the effect of harmonic interference and intermodulation interference. If



there is a crystal oscillator near the circuit board of the module, please increase the straight line distance between the crystal oscillator and the module.

Typical circuit



schematic diagram of the connection between MCU and NF-01-S

Contact us

Official website: https://www.ai-thinker.com

Development DOCS: https://docs.ai-thinker.com

Official Forum: http://bbs.ai-thinker.com

Sample purchase: https://ai-thinker.en.alibaba.com/

Business cooperation: overseas@aithinker.com

Technical support: support@aithinker.com



Company Address: Building C, Huafeng Intelligent Innovation Port, Xixiang, Baoan District,

Shenzhen

Tel: 0755-29162996