Arducam®

Datasheet

OV2710 Automatic IR-Cut Switching Wide Angle USB Camera Module

B0205

CONTENT

- 1. Purpose
- 2. Effect
- 3. Technical parameters
- 4. Lens Specifications
- 5. Imaging
- 6. Camera Parameters Interface
- 7. Function Inspection Criteria
- 8. Visual inspection criteria
- 9. Reliability Test
- 10. Packaging requirements
- 11. Other

| Version | Compile | Auditing | Authorize | DATE |
|---------|---------|----------|-----------|------------|
| V1.0 | Bin L | Kai Z | Lee J | 11.07.2019 |

1. Purpose

In order to fully describe the technical specifications referred to in technical cooperation, it usually needs to be expressed by a complete set of documents. As part of this, this datasheet specifies the specific technical specifications that a camera module should meet and is binding on this model.

2. Efficacity

This datasheet shall prevail if this it's inconsistent with the specifications in the general technical specifications of such goods,

3. Technical Parameters

| Items | Parameters | |
|---------------------------------|--|--|
| Sensor | OV2710 OmniVision CMOS | |
| Sensor Size | 1/2.7" | |
| Maximum Effective Resolution | 1920(H)x1080(V) | |
| Data Format | MJPG/YUY2 | |
| Pixel Size | 3.0 μm x 3.0 μm | |
| Focusing Range | 3.3ft (1M) to infinity | |
| | FOV: 138°(D) | |
| , | Optical length: 19MM | |
| Lens | Lens construction: 5G | |
| | Mount: M12*P0.5mm | |
| Focusing | Fixed focus | |
| IR Sensitivity | Integral IR filter, switch automatically based on light condition (only visible light during the daylight and IR sensitivity during the night) | |
| Frame rate | MJPG 30fps@1080P; YUY2 30fps@640 x 480. | |
| Auto control | Brightness, Contrast, Saturation, Hue, Sharpness, Gamma, Gain, White balance, Exposure. | |
| Input Voltage | DC 5V | |
| Working Current | MAX 500mA | |
| Operating Temp. | -4°F~158°F (-20°C~+70°C) | |
| Cable Length | Default 1M, optional 2M, 3M, 5M | |
| System Compatibility | Windows, Linux, Mac, and Android with UVC | |
| Dimension | 38mm x 38mm | |
| Hole Pitch | 34mm x 34mm | |

4. Lens Specifications

(Default, request the other lens please contact Arducam)

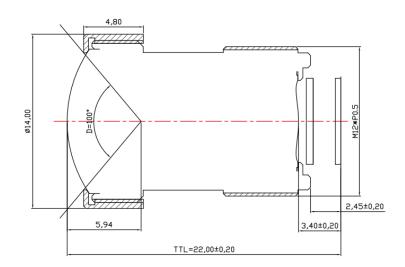
1.Resolution 2.Max Image Circle 3.FOCAL LENGTH (EFL) f=3.14mm 4.F/NO (INFINITE) 5.BACK FOCAL LENGTH BFL=3.4mm 6.FLANGE BACK LENGTH FB=2.45mm M12*P0.5 8.Element

16M Ø8.0mm F/N0=2.46E+IR

9.IR FILTER SPEC Tavg>=88% @440-620nm T=50% @648±10nm T<5% @>720nm

| NOTE | | SPECIFICATION | | |
|---------------|------------|----------------|--|--|
| Sensor型号 规格 | | 1/2.5"IMX317 | | |
| 视场角 FOV | Vertical | 57° y=1.776mm | | |
| | Horizontal | 89° y=3.000mm | | |
| | Diagonal | 100° y=3.609mm | | |
| DISTORTION | | <3.9% | | |
| Relative III. | | >66.5% | | |
| 主光线角度(CRA) | | <10.2° | | |

2.OPTICAL LAYOUT: 5:1

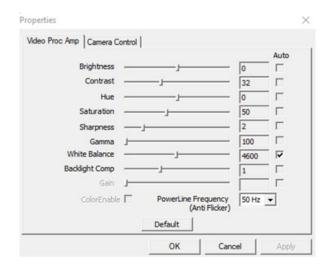


5. Imaging

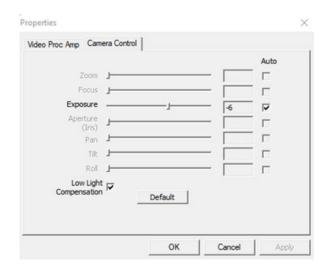


6. Camera Parameters Interface

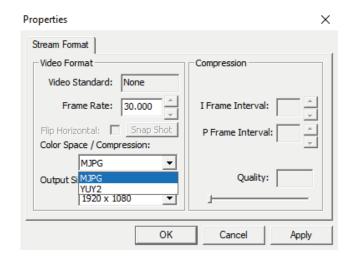
- Video Proc Amp

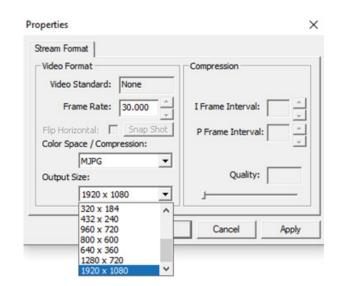


- Camera Control



- Video Capture Pin





7. Function Inspection Criteria

7.1 Function definition:

Camera module electrical performance and image quality.

7.2 Inspection methods

- Staff: Visual inspection personnel need to be trained and have normal color recognition ability. Their vision should be above 1.0 (or more than 1.0 after correction is acceptable), and their color discrimination ability can pass standard tests.
- Tool: Connect the computer, inspect images with Amcap software.
- Distance and Time

Observation distance: 30~55cm

Observation time for each surface: 3~5seconds

• Inspection condition: Visual inspection should be performed under unobtrusive fluorescent lamps, and its minimum illumination should be above 100 feet of candlelight, or 60W fluorescent lamps, inspected at 1.5m distance.

7.3 Accept criteria

- The image has no mess, color screen and discoloration.
- There is no white spot, black spot, dirt or dark angle in the image.
- The image is same clear on all corners

8. Visual Inspection Criteria

8.1 The definition of the appearance

Camera module appearance.

8.2 Test methods

• Staff: Visual inspection personnel need to be trained and have normal color recognition ability. Their vision should be above 1.0 (or more than 1.0 after correction is acceptable), and their color discrimination ability can pass standard tests.

Distance and Time

Observation distance: 50~75cm,

Observation time for each surface: 3~5seconds

- Inspection condition: Visual inspection should be performed under unobtrusive fluorescent lamps, and its minimum illumination should be above 100 feet of candlelight, or 60W fluorescent lamps, inspected at 1.5m distance.
- Observation angle: Observation angle between $40^{\circ} \sim 50^{\circ}$.

8.3 Accept criteria

- Cleanliness: Parts must be free of stains, dust, grease, and other stains. Smudges due to transportation materials are acceptable if they can be blown away or wiped off.
- Assembly surface: The parts to be assembled should avoid scratches, gouges, dents, bends, cracks, indentations, abrasions or other defects caused by improper assembly.

9. Reliability Test

| Items | Condition | Specification | |
|-----------------------------|--|-----------------|--|
| High Tomporeture Tost | Temp.: 80°C | No abnormal | |
| High Temperature Test | Time: 96H | | |
| Low Temperature Test | Temp: -20°C | No abnormal | |
| Low Temperature Test | Time: 96H | No aonomiai | |
| П 124 Т4 | Temp: 60°C | No abnormal | |
| Humidity Test | Humidity: 80-85% | | |
| | Time: 24H | No abnormal | |
| Cable Tensile Strength Test | Loading weight: 4KG | | |
| | Time: 60s | | |
| | Hight: 60CM | Electric normal | |
| Drop Test | Number of times: 10 | | |
| | On the wood | | |
| | Vibration machine vibration | Electric normal | |
| Vibration Test | frequency to 50Hz Vibration amplitude: | | |
| | 1.5MM; | | |
| LISD Connector | Vibration time: 30 Minutes | Electric normal | |
| USB Connector | Number of times: 250 | Liectric normai | |

10. Packing Request

- Products should be strictly based on product characteristics to develop corresponding packaging standards and follow the implementation to ensure that the product is used within the specified use and storage period, to achieve anti-static, moisture-proof, shock-proof, mildew-proof, anti-barbaric handling and other signs and related warranty requirements. Product packaging should be marked: Supply-side name / logo, Product Model specifications, containing the number, production date / batch number and order number.
- The product's outer packaging should be marked with: supplier name / sign, product model specification, built-in quantity, production date / batch number and order number.
- The packing and packing scheme are based on the customer's requirements, and the two parties will negotiate the specific details. The sealed samples shall prevail.

11. Others

- Changes to this acknowledgement need to be confirmed by both parties, and any modification by either party is invalid.
- This acknowledgment must be signed and returned within seven working days of receipt by the client, late regarded as the default.

Website: www.arducam.com | Email: support@arducam.com